

Phonics:

Vowel "e" followed by two consonants

Grade 3

Laerskool Mikro Kopiereg ©

Let's dophonics!



Hello friends! My name is Beth.

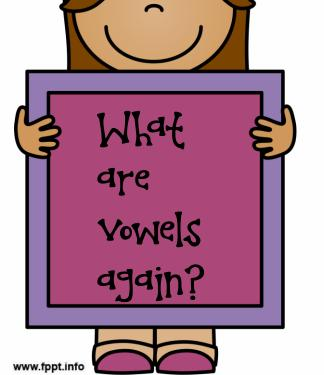
Today we are going to look at words that has the short vowel "e" in it followed by two consonants. Did you see the short "e" in my name followed by the two consonants "th"?

Say my name



Beth

Let's all try to make the sound: e, e, e, e, e

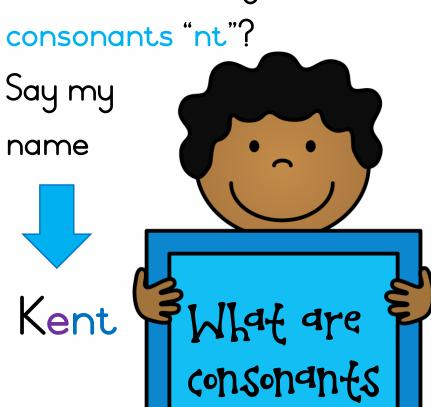




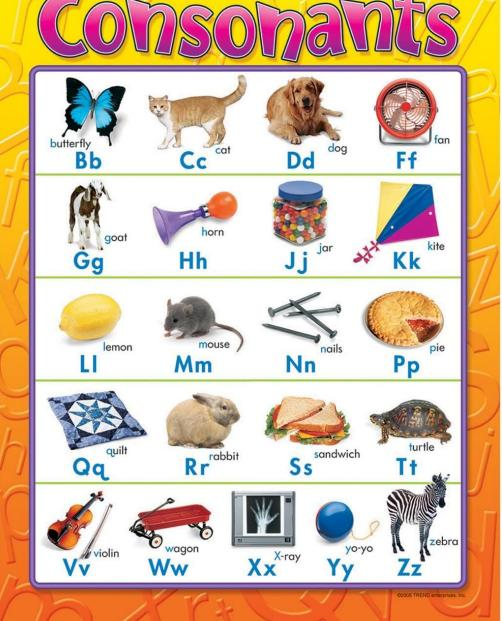


Hello friends! My name is Kent. Did you see the short "e" in my

name followed by the two




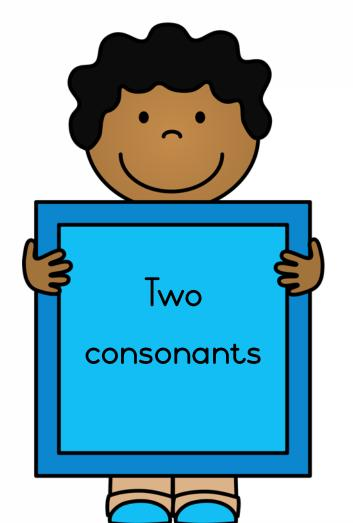
again?





Wonderful job, friends!
Are you ready to sound out the new words?
Here we go!







end send




bend mend

cent VEC







tent sent

Best Friends


best

FOREVER

vest


rent






west desk

dent help held






Let's read our sentence:

The boy sits in his desk.






Now we need to write down the Afrikaans words to make sure we really understand each word.

Let's open our phonics file on page 8 and don't forget your pencil and highlighter. Let's gol

forget your pencil and highlighter. Let's go!






end einde

send stuur

bend buig

mend regmaak

cent sent




tent tent

sent het gestuur

best beste

vest frokkie

rent huur




west wes

desk lessenaar

dent duik

help help

held gehou




Let's read our sentence again:

The boy sits in his desk.

Die seun sit in sy





We had so much fun learning all these new words. See you soon for more fun with Phonics!

